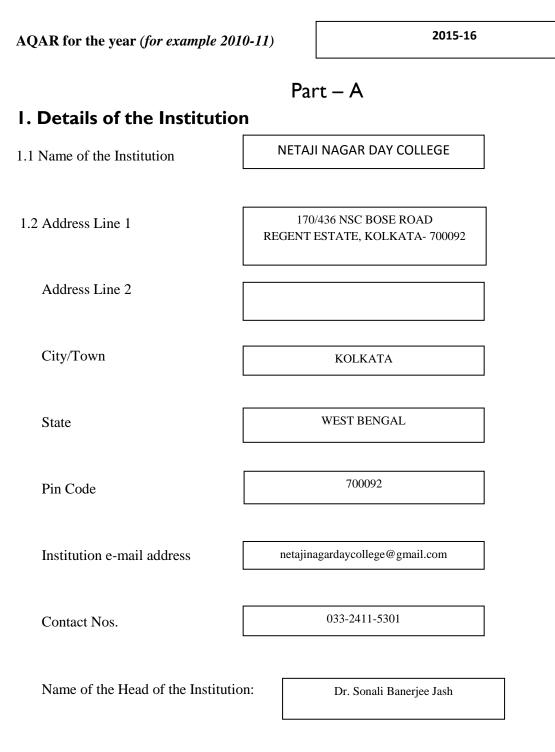
The Annual Quality Assurance Report (AQAR) of the IQAC

All NAAC accredited institutions will submit an annual self-reviewed progress report to NAAC, through its IQAC. The report is to detail the tangible results achieved in key areas, specifically identified by the institutional IQAC at the beginning of the academic year. The AQAR will detail the results of the perspective plan worked out by the IQAC. (*Note: The AQAR period would be the Academic Year. For example, July 1, 2012 to June 30, 2013*)



Tel. No. with STD Code:	033-2411-5301
Mobile:	+91 9433073789
Name of the IQAC Co-ordinator:	Dr. Suhas Basu (From September 2014)
Mobile:	9432439605
IQAC e-mail address:	netajinagardaycollege@gmail.com
1.3 NAAC Track ID :	WBCOGN13286
1.4 Website address:	www.nndaycollege.com
Web-link of the AQAR:	No separate weblink

1.5 Accreditation Details

Sl. No.	Cycle	Grade CGPA	CCDA	Year of Accreditation	Validity
SI. NO.	Cycle		COFA		Period
					March 2007
1	1 st Cycle	B+	2007	2007	to
					March2012
2	2 nd Cycle				
3	3 rd Cycle				
4	4 th Cycle				

1.6 Date of Establishment of IQAC :

DD/MM/YYYY

1.7 AQAR for the year (for example 2010-11)

2015-16

1.8 Details of the previous year's AQAR submitted to NAAC after the latest Assessment and Accreditation by NAAC (*(for example AQAR 2010-11submitted to NAAC on 12-10-2011)*

i. AQAR	2010-11 submitt	ed on 22.04.2016	(DD/MM/YYYY)
ii. AQAR	2011-12 submitt	ted on 22.04.2016	(DD/MM/YYYY)
iii. AQAR	2012-13 submit	ted on 24.04.2016	(DD/MM/YYYY)
iv. AQAR		ed on 12.05.2016 	(DD/MM/YYYY)
v. AQAR	2014-15 submitt	ted on 23.11.2016	(DD/MM/YYYY)
1.9 Institutional Sta	atus		
University		State 🗸 Central	Deemed Private
Affiliated Colle	ege	Yes 🗸 No 🗌	

No

No

Yes

 \checkmark

No

Yes

Autonomous college of UGC	Yes
Regulatory Agency approved Ins	titution

Constituent College

(eg. AICTE, BCI, MCI, PCI, NCI)

Type of Institution	Co-education	✓ Men Women
	Urban	✓ Rural ☐ Tribal ☐
Financial Status	Grant-in-aid	✓ UGC 2(f) UGC 12B
	Grant-in-aid + S	If Financing 🔽 Totally Self-financing

1.10 Type of Facul	ty/Programme
--------------------	--------------

Arts 🖌 Science 🗸 Comm	erce 🖌 Law	PEI (Phys Ed	du)		
TEI (Edu) Engineering Health Science Management					
Others (Specify)	. Nil				
1.11 Name of the Affiliating University (for the	Colleges) UN	IIVERSITY OF CAL	CUTTA		
1.12 Special status conferred by Central/ State C	Government UGC	C/CSIR/DST/DBT/IC	MR etc		
Autonomy by State/Central Govt. / Uni	versity NA				
University with Potential for Excellence	NA	UGC-CPE	NA		
DST Star Scheme	NA	UGC-CE	NA		
UGC-Special Assistance Programme	NA	DST-FIST	NA		
UGC-Innovative PG programmes	NA	Any other (Specif	fy) NA		
UGC-COP Programmes	NA				

2.1 No. of Teachers	08			
2.2 No. of Administrative/Technical staff	02			
2.3 No. of students	01			
2.4 No. of Management representatives	02			
2.5 No. of Alumni	0			
2. 6 No. of any other stakeholder and community representatives	1			
2.7 No. of Employers/ Industrialists	0			
2.8 No. of other External Experts	0			
2.9 Total No. of members	14			
2.10 No. of IQAC meetings held	1			
2.11 No. of meetings with various stakeholders:	No. Nil Faculty			
Non-Teaching Staff Students	Alumni Others Nil			
2.12 Has IQAC received any funding from UGC du If yes, mention the amount	uring the year? Yes No 🗸			
2.13 Seminars and Conferences (only quality related)				
(i) No. of Seminars/Conferences/ Workshops/Symposia organized by the IQAC				
Total Nos. 1 International	National State Institution Level 1			
(ii) Themes NAAC Assessment	& Accreditation in HEIs			

2. IQAC Composition and Activities

2.14 Significant Activities and contributions made by IQAC

- Encouraging outreach activity for the aged people of the neighbourhood.
- Processing of CAS papers of 08 faulty members

2.15 Plan of Action by IQAC/Outcome

The plan of action chalked out by the IQAC in the beginning of the year towards quality enhancement and the outcome achieved by the end of the year *

Plan of Action	Achievements		
Campus upgradation	• IT lab set up for common use by all departments.		
• Establishment of permanent office for IQAC	 New instruments purchased for Botany, Chemistry and Computer Science labs. 		
	• Permanent office for IQAC equipped with desktop computer, printer- scanner-copier etc. set up in Room No. CC4		

* Attach the Academic Calendar of the year as Annexure.

2.16	Whether the AQAR was placed in statutory body	Yes 🦯	No
	Management Syndicate A	Any other body	\checkmark
	Provide the details of the action taken		
	Governing body acknowledge activities of IQ	QAC and encour	age its way of
	functioning.		

Part – B

Criterion – I

I. Curricular Aspects

Level of the Programme	Number of existing Programmes	Number of programmes added during the year	Number of self-financing programmes	Number of value added / Career Oriented programmes
PhD				
PG	1		1	
UG	6			
PG Diploma				
Advanced Diploma				
Diploma				
Certificate				
Others				
Total	7		1	
Interdisciplinary				
Innovative				

1.1 Details about Academic Programmes

1.2 (i) Flexibility of the Curriculum: CBCS/Core/Elective option / Open options (ii) Pattern of programmes:

Pattern	Number of programmes 6+1
Semester	
Trimester	
Annual	07

1.3 Feedback from stakeholders*	Alumni	 Parents		Employers	Students	PG
(On all aspects)					1	
Mode of feedback :	Online	 Manual	√	Co-operating sch	nools (for PEI)	

*Please provide an analysis of the feedback in the Annexure

1.4 Whether there is any revision/update of regulation or syllabi, if yes, mention their salient aspects.

NA

1.5 Any new Department/Centre introduced during the year. If yes, give details.

NA

Criterion – II

2. Teaching, Learning and Evaluation

2.1 Total No. of	Total	Asst. Professors	Associate Professors	Professors	Others
permanent faculty	40	16	9	1	

13

2.2 No. of permanent faculty with Ph.D.

2.3 No. of Faculty Positions Recruited (R) and Vacant (V) during the year	Asst. Professors		Associate Professors		Professors		Others		Total	
	R	V	R	V	R	V	R	V	R	V
	04	07			1	0			05	07

2.4 No. of Guest and Visiting faculty and Temporary faculty

20	NIL	25

2.5 Faculty participation in conferences and symposia:

No. of Faculty	International level	National level	State level
Attended	4	6	4
Presented papers	3	2	1
Resource Persons	1		1

2.6 Innovative processes adopted by the institution in Teaching and Learning:

- Parent-teacher meeting held after publication of midterm examination results.
- Publication of M.Com result promptly.
- 2.7 Total No. of actual teaching days during this academic year

175

- 2.8 Examination/ Evaluation Reforms initiated by the Institution (for example: Open Book Examination, Bar Coding, Double Valuation, Photocopy, Online Multiple Choice Questions)
- 2.9 No. of faculty members involved in curriculum restructuring/revision/syllabus development as member of Board of Study/Faculty/Curriculum Development workshop

65

2.10 Average percentage of attendance of students

2.11 Course/Programme wise distribution of pass percentage :

Title of the Programme	Total no. of students appeared	Distinction %	I	Division II	III	Pass
B.A.(Hons.)	125			39	62	101
B.SC.(Hons)	52		7	17	5	29
B.Com (Hons.)	82		1	6	22	29
B.A.(Genl.)	171	NA		5	32	37
B.SC .(Genl.)	61					
B.Com (Genl)	150				7	
M.Com.	26		8	18	0	26

2.12 How does IQAC Contribute/Monitor/Evaluate the Teaching & Learning processes :

- By encouraging departments to adopt learner-centred pedagogy.
- By analysing student feedback obtained through structured questionnaire.

Nil

2.13 Initiatives undertaken towards faculty development

Faculty / Staff Development Programmes	Number of faculty benefitted
Refresher courses	4
UGC – Faculty Improvement Programme	-
HRD programmes	-
Orientation programmes	-
Faculty exchange programme	-
Staff training conducted by the university	-
Staff training conducted by other institutions	-
Summer / Winter schools, Workshops, etc.	-
Others	2

2.14 Details of Administrative and Technical staff

Category	Number of Permanent Employees	Number of Vacant Positions	Number of permanent positions filled during the Year	Number of positions filled temporarily
Administrative Staff	05	02		05
Technical Staff	15	03		05

Criterion – III

3. Research, Consultancy and Extension

3.1 Initiatives of the IQAC in Sensitizing/Promoting Research Climate in the institution

• Motivating the faculty to undertake research activity.	
• Immediate procurement of references in library required for research work.	
• Encouragement of IQAC to organize departmental seminar.	

3.2 Details regarding major projects

	Completed	Ongoing	Sanctioned	Submitted
Number	-	-	-	-
Outlay in Rs. Lakhs	-	-	-	-

3.3 Details regarding minor projects

	Completed	Ongoing	Sanctioned	Submitted
Number	1	-	1	-
Outlay in Rs. Lakhs	1,05,000/-	2,0,5000/-	1,40000	1,05,000/-

3.4 Details on research publications

	International	National	Others
Peer Review Journals	6	4	4
Non-Peer Review Journals	-	-	4
e-Journals	-	-	-
Conference proceedings	-	-	3

3.5 Details on Impact factor of publications:

Range		
-------	--	--

Average

h-index

Nos. in SCOPUS

PUS

3.6 Research funds sanctioned and received from various funding agencies, industry and other organisations

Nature of the Project	Duration Year	Name of the funding Agency	Total grant sanctioned	Received
Major projects	-	-	-	-
Minor Projects	2015-16	UGC	1,40000/-	
Interdisciplinary Projects	-	-	-	-
Industry sponsored	-	-	-	-
Projects sponsored by the University/ College	-	-	-	-
Students research projects (other than compulsory by the University)	-	-	-	-
Any other(Specify)	-	-	-	-
Total	-	-	_	-

3.7 No. of books published i)	With ISBN No.	1 C	hapters in	Edited Bo	ooks 3					
	Without ISBN No									
3.8 No. of University Department	nts receiving fund	ls from								
UGO DPE	C-SAP	CAS		9ST-FIST 9BT Schen	ne/funds					
-	nomy PIRE	CPE CE		PBT Star S		-				
3.10 Revenue generated through	consultancy	Nil								
3.11 No. of conferences	Level	International	National	State	University	College				
	Number	-	_	_	-	2				
organized by the Institution	Sponsoring agencies	-	_	-	-	College				
3.12 No. of faculty served as experts, chairpersons or resource persons 02 3.13 No. of collaborations International National										
3.14 No. of linkages created dur	ing this year									
3.15 Total budget for research for	or current year in	lakhs :								
From Funding agency 3,49	5,000/- From	Management of	f Universit	ty/College	_					
Total 3,45	,000/-									
3.16 No. of patents received thi	s year Type of	Patant		Nur	nber					
-	National		pplied							
		G	ranted	-						
	Internati		pplied	-						
			ranted							
	Comme		pplied ranted							
		0								

3.17. No. of research awards/ recognitions received by faculty and research fellows Of the institute in the year

Total	International	National	State	University	Dist	College
2		1	1			

- 3.18 No. of faculty from the Institution who are Ph. D. Guides and students registered under them
- 3.19 No. of Ph.D. awarded by faculty from the Institution
- 3.20 No. of Research scholars receiving the Fellowships (Newly enrolled + existing ones)

JRF	NA	SRF	NA	Project Fellows NA	Any other	NA	
		•					

1

1

3.21 No. of students Participated in NSS events:

University level		State level	
National level	2	International level	

NA

3.22 No. of students participated in NCC events:

University leve	el NA	State level	NA
National level	NA	International level	NA
3.23 No. of Awards won in NSS:			
University leve	el -	State level	-
National level	-	International level	-
3.24 No. of Awards won in NCC:			
University leve	el NA	State level	NA
National level	NA	International level	NA
3.25 No. of Extension activities organized			
University forum College forum			
NCC NSS 1	Any	v other 1	

- 3.26 Major Activities during the year in the sphere of extension activities and Institutional Social Responsibility
- Blood donation camp organised on 6th January, 2016
- NSS Special Camp held in neighbouring slum in February, 2016

Criterion – IV 4. Infrastructure and Learning Resources

4.1 Details of increase in infrastructure facilities:

Facilities	Existing	Newly created	Source of Fund	Total
Campus area	4411.90	NIL	-	4411.90
Class rooms	24	0	-	24
Laboratories	10	0	-	10
Seminar Halls	2	0	-	2
No. of important equipments purchased $(\geq 1-0 \text{ lakh})$ during the current year.		1 Xerox machine	-	-
Value of the equipment purchased during the year (Rs. in Lakhs)	11,12,829	7,11,193	College+UGC	18,24,022
Others (Computer)		17computers, 5 Printers	College+UGC	

4.2 Computerization of administration and library

Computers in use for administrative and accounting functions and in the Library are regularly maintained and upgraded as required .

4.3 Library services :

	Ex	xisting	Newly	added	Total	
Particulars	No.	Depreciated Value	No.	Value	No.	Depreciated Value
Text Books	15742		160	74752	15902	
Reference Books	287		0	0	287	
E-Books	97000	0	28000 + 30000000	5750	125000 + 30000000	0
Journals/ Periodicals Magazines Career			08 05 05	6904	08 05 05	6904
e-Journals	6000	0	0	includes e-book	6000	0
Digital Database	2	0	0		2	0
CD & Video	119	Not purchased	37	Not purchased	154	Not purchased
Others (gifted)	393	0	53	0	446	0

4.4 Technology up gradation (overall)

	Total Computers & printers	Computer Labs	Internet	Browsing Centres	Computer Centres + IT Lab.	Office + accoun tant Room	Depart- ments	Others
Existing	100	09	12	04	20	08	43	04
Added	22	0	0	0	13	7	0	02
Total	122	09	12	04	33	15	43	06

4.5 Computer, Internet access, training to teachers and students and any other programme for technology upgradation (Networking, e-Governance etc.)

Students admitted to 1st Year are trained for use of internet in the Library .

Newly recruited teachers are provided individual user id and password for access to e-resources under N-list, by the Librarian promptly

- 4.6 Amount spent on maintenance in lakhs :
- i) ICT 63,698 ii) Campus Infrastructure and facilities 43,962 iii) Equipments 53,684 iv) Others 1,10,271 2,71,615 Total :

Criterion – V 5. Student Support and Progression

5.1 Contribution of IQAC in enhancing awareness about Student Support Services

• Interacting regularly with the students 'union to keep the students aware about the various support services extended by the college and government agencies.

5.2 Efforts made by the institution for tracking the progression

• Departments keep in touch with students graduating from the institution. Efforts are made to track student progression through the Alumni association.

5.3 (a) Total Number of students	UG	PG	Ph. D.	Others	
5.5 (a) Fotal Pulliber of statents	1988	70			
(b) No. of students outside the state	2	Nil			
(c) No. of international students	Nil				
No % Men 1204 61 Women		No 784			

			Last Ye	ear				Т	his Yea	ır	
General	SC	ST	OBC	Physically Challenged	Total	General	SC	ST	OBC	Physically Challenged	Total
1582	392	9	128		2111	1539	317	10	120	02	1988

Demand ratio 1:3


Dropout %

5.4 Details of student support mechanism for coaching for competitive examinations (If any)

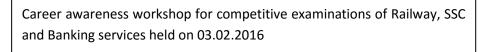
Govt. Service Entry Level Coaching classes commenced in June, 2016

No. of students beneficiaries

5.5 No. of students qualified in these examinations:Data not available



5.6 Details of student counselling and career guidance



44

No. of students benefitted

5.7 Details of campus placement

	On campus		Off Campus
Number of Organizations Visited	Number of Students Participated	Number of Students Placed	Number of Students Placed
Nil			

5.8 Details of gender sensitization programmes

No such programme organised

5.9 Students Activities

5.9.1 No. of students participated in Sports, Games and other events

State/ University level	44	National level	-	International level	-
No. of students particip	ated in cu	ltural events			
State/ University level	-	National level	-	International level	-

5.9.2 No. of medals /awards won by students in Sports, Games and other events

Sports : State/ University level	4	National level	 International level	
Cultural: State/ University level		National level	 International level	

5.10 Scholarships and Financial Support

	Number of students	Amount
Financial support from institution	207	352355
Financial support from government (Kanyasree Prakalpa)	14	350000
Financial support from other sources*		
Number of students who received International/ National recognitions		

* Due to introduction of online system and direct deposit to student's bank A/c, college has no available record of sanctioned amount from Govt. of WB and WBMDFC, Govt. of WB.

5.11	Student organised / initiative	S				
Fairs	: State/ University level		National level		International level	
Exhib	ition: State/ University level		National level		International level	
5.12	No. of social initiatives unde	rtaken by	the students	1		

5.13 Major grievances of students (if any) redressed: Nil

Criterion – VI

6. Governance, Leadership and Management

6.1 State the Vision and Mission of the institution

The vision of the college is to be a leading college in Kolkata, providing a well-resourced strongly academic, holistic education to boys and girls in such a way that it will create an environment, "Where the mind is without fear, the head is held high and knowledge is free.

The mission is: - to offer equal opportunity of access to all.

A differentiated approach to teaching encourages all students to participate fully in the process of learning.

To encourage and motivate students to achieve their full potential whilst recognizing and commenting their efforts, achievements and success.

A safe and caring environment is to be provided that will promote interaction between the three sections of the academic community such as students, teachers and non-teaching employees.

A value based system of education is provided so that students will participate in all such co-curricular activities which will improve their health and mind and also encourage them to participate in welfare activities having 'community orientation'.

6.2 Does the Institution has a management Information System

All information relating to the functioning of the College is systematically maintained and made available to the management as when asked for.

6.3 Quality improvement strategies adopted by the institution for each of the following:

6.3.1 Curriculum Development

Efforts made for developing the University stipulated curriculum considering the learning abilities of students.

6.3.2 Teaching and Learning

Learner-centred teaching-learning is practised. Remedial classes are taken for improved performance of students.

6.3.3 Examination and Evaluation

Mid Term examination and College Test held as per University academic calendar. Evaluated answer scripts shown to students for transparency and also for their better performance in University Examination.

6.3.4 Research and Development

- Financial assistance received for one MRP in the Department of English.
- Significant number of research publications of faculty.

6.3.5 Library, ICT and physical infrastructure / instrumentation

- Renewal of subscription to INFLIBNET for continued access to N-LIST resources.
- IT Lab set up for common use by departments
- 6.3.6 Human Resource Management

Students and staff participate in institutional activities through various Sub-Committees. Participatory management is encouraged.

6.3.7 Faculty and Staff recruitment

- Appointment of 01 Assistant Professor on the recommendation of West Bengal College Service Commission.
- Appointment of 03 non-teaching staff on college pay

6.3.8 Industry Interaction / Collaboration

No such initiative during this period.

6.3.9 Admission of Students

Students admitted through online system for both UG and PG courses.

6.4 Welfare schemes	Teaching	Employees'	
0.4 Wenare senemes		Co-operative	
c		Credit Society	
for	Non teaching	1. Employees'	
		Co-operative.	
		2. Staff Benefit	
		Fund for College	
		Payee Staff	
		3. ESI Scheme	
	Students	Tuition fee	
		concession	

6.5 Total corpus fund generated



6.6 Whether annual financial audit has been done

No

Audit for the financial year 2015-16 by Govt. appointed auditor is awaited.

6.7 Whether Academic and Administrative Audit (AAA) has been done? No

Audit Type	External		Internal	
	Yes/No	Agency	Yes/No	Authority
Academic	No			
Administrative	No			

Yes

6.8 Does the University/ Autonomous College declares results within 30 days? NA

For UG Programmes

No

No


Yes

For PG	Programmes	Yes

6.9 What efforts are made by the University/ Autonomous College for Examination Reforms?

NA

6.10 What efforts are made by the University to promote autonomy in the affiliated/constituent colleges?



6.11 Activities and support from the Alumni Association

No significant activity

6.12 Activities and support from the Parent – Teacher Association

There is no such association, but parents meet the faculty members whenever necessary.

6.13 Development programmes for support staff

No such programme organised in 2015-16.

6.14 Initiatives taken by the institution to make the campus eco-friendly

- Use of air conditioners is minimized
- Wastage of water is avoided.
- Plastic and tobacco are prohibited in the campus.

Criterion – VII

7. Innovations and Best Practices

- 7.1 Innovations introduced during this academic year which have created a positive impact on the functioning of the institution. Give details.
 - Annual Science Exhibition organized for greater focus on learner-centred pedagogy.
 - Analysis of student feedback undertaken by IQAC
- 7.2 Provide the Action Taken Report (ATR) based on the plan of action decided upon at the beginning of the year
 - IT Lab set up with 10 nos of desktop computers.
 - Instruments procured for Science departments
 - Permanent office of IQAC set up.

7.3 Give two Best Practices of the institution (please see the format in the NAAC Self-study Manuals)

- Outreach activity for the benefit of the aged in the locality
- Greater focus on learner-centred pedagogy.

*Provide the details in annexure (annexure need to be numbered as i, ii,iii)

7.4 Contribution to environmental awareness / protection

- 1. Use of bicycles by large number of students to reduce vehicular pollution.
- 2. Use of air conditioners avoided for energy consumption
- 7.5 Whether environmental audit was conducted?

No

7.6 Any other relevant information the institution wishes to add. (for example SWOT Analysis)

SWOT analysis not yet undertaken

Yes

8. Plans of institution for next year

- To introduce computer training course for students of Humanities stream.
- To introduce training for communication skill in English fot interested students
- To set up virtual classroom.

Name Dr. Suhas Basu

Name Dr. Sonali Banerjee Jash

Suhas Basu

SBanerjeeJash

Signature of the Chairperson, IQAC

Signature of the Coordinator, IQAC

Best Practices (A)

> Title of the Practice:

Organizing Annual Science Exhibition.

➤ Goal:

To awaken and nurture the potential of creative thinking among young learners.

> The Context:

The institution aims at enhancement of learner-centred pedagogy.

> The Practice:

Annual Science Exhibition was organised in the College on 9th and 10th October, 2015. The theme was "Save the Earth-Save our Planet-Protect the Environment". Students prepared charts and models and demonstrated their projects. Students from neighbouring schools and colleges visited the exhibition.

> Evidence of Success:

Students from all streams – Arts, Commerce and Science participated in the Annual Science Exhibition with great enthusiasm. The number of exhibitor groups was thirty with three / four students in each group.

> Problems encountered and Resource Required:

- i) Availability of adequate space to organize the exhibition on a larger scale.
- ii) Allocation of funds for the exhibition from internal resources

Best Practices (B)

> Title of the Practice:

Organizing Seminar-cum-Workshop for the aged population of the locality.

➤ Goal:

To involve the local community in the institution's reach- out activities.

> The Context:

The people of the locality had contributed bit by bit in initially establishing the College. Hence the College is committed to the service of the local community.

> The Practice:

The College endeavours to keep in touch with the aged people residing in the neighbourhood. As a special initiative, a one day seminar-cum-workshop "Healthy Life After Sixty" was organized jointly by the departments of Physiology, Botany and Computer Science of this College on 11th May, 2016. The senior citizens of the locality participated enthusiastically in the seminar-cum-workshop. Arrangement was made for checking blood pressure and random blood sugar of the participants, free of cost. The use of latest technology (ATM, internet, online purchase) in everyday life was also demonstrated.

Evidence of Success:

The seminar-cum-workshop was attended mainly by the aged people of the neighbourhood. Some participants were even as aged as 75 years. The participants acknowledged that the seminar-cum-workshop had proved very helpful to them. They requested for the publication of its proceedings.

> Problems encountered & Resource Required:

- i) Availability of time within the academic session to devote for reach-out activities at more regular intervals.
- ii) Availability of funds from internal resources for such activities.