## The Annual Quality Assurance Report (AQAR) of the IQAC

All NAAC accredited institutions will submit an annual self-reviewed progress report to NAAC, through its IQAC. The report is to detail the tangible results achieved in key areas, specifically identified by the institutional IQAC at the beginning of the academic year. The AQAR will detail the results of the perspective plan worked out by the IQAC. (*Note: The AQAR period would be the Academic Year. For example, July 1, 2012 to June 30, 2013*)



Mobile:	+919433307748
	Dr. Chittoranjan Santra
Name of the IQAC Co-ordinator:	(Retired on <b>30/11/2013</b> )
Mobile:	+919433307748
IQAC e-mail address:	netajinagardaycollege@gmail.com

1.3 NAAC Track ID (For ex. MHCOGN 18879) March31,2007/213

1.4 Website address:

www.nndaycollege.com

Web-link of the AQAR:

No separate weblink available till now

For ex. http://www.ladykeanecollege.edu.in/AQAR201213.doc

### 1.5 Accreditation Details

S1 No	Sl. No. Cycle Grade	CGPA	Year of	Validity	
SI. NO.		Orace	CULA	Accreditation	Period
					March 2007
1	1 <sup>st</sup> Cycle	B+	2007	2007	to
					March2012
2	2 <sup>nd</sup> Cycle				
3	3 <sup>rd</sup> Cycle				
4	4 <sup>th</sup> Cycle				

1.6 Date of Establishment of IQAC : DD/MM/YYYY

14/03/2011

1.8 Details of the previous year's AQAR submitted to NAACafterthe latest Assessment and Accreditation by NAAC ((for example AQAR 2010-11submitted to NAAC on 12-10-2011)

i. <i>I</i>	AQAR	2011-12 submi	tted on 22.04	4.2016	_(DD/MM/YYYY)
ii. A	AQAR	2011-12 submit	ted on 22.04	_(DD/MM/YYYY)	
iii. A	AQAR	2012-13 submit	tted on 24.04		(DD/MM/YYYY)
iv. v. A	AQAR				(DD/MM/YYYY)
1.9 Instit	utional Status				
Univ	ersity		State 🗸	Central	Deemed Private
Affil	iated College		Yes 🗸	No	
Cons	stituent Colleg	ge	Yes	No 🖌	
Autonom	nous college o	f UGC	Yes	No 🖌	
Regulato	ory Agency ap	proved Institution	on	Yes N	0
(eg. A	ICTE, BCI, M	ICI, PCI, NCI)			
Type of I	Institution	Co-educatio	n 🗸	Men We	omen
		Url	ban 🗸	Rural Tr	ibal
Financial	l Status	Grant-in-aid	$\checkmark$	C 2(f)	UGC 12B
		Grant-in-aid	+ Self Finan	ncing 🔽 To	otally Self-financing

## 1.10 Type of Faculty/Programme

Arts 🖌 Science 🖌 Commer	rce 🗸 La	w PEI (Phys Edu	1)
TEI (Edu) Engineering Hea	alth Science	Management	
Others (Specify)	.Nil		
1.11 Name of the Affiliating University (for the Co	olleges)	UNIVERSITY OF CALCUT	ГТА
1.12 Special status conferred by Central/ State Gov	vernment U	GC/CSIR/DST/DBT/ICMI	R etc
Autonomy by State/Central Govt. / University	NA		
University with Potential for Excellence	NA	UGC-CPE	NA
DST Star Scheme	NA	CE	NA
UGC-Special Assistance Programme	NA		NA
UGC-Innovative PG programmes	NA	Any other ( <i>Specify</i> )	NA
UGC-COP Programmes	NA		

2.	IQAC	Com	position	and	Activities

2.1 No. of Teachers		8	]
2.2 No. of Administra	ative/Technical staff	2	]
2.3 No. of students		0	
2.4 No. of Manageme	ent representatives	1	]
2.5 No. of Alumni		0	
2.6 No. of any other	stakeholder and	1	
community repre	esentatives		
2.7 No. of Employers	s/ Industrialists	0	]
2.8 No. of other Exte	ernal Experts	2	
2.9 Total No. of mem	ibers	14	
2.10 No. of IQAC me	eetings held	1	
2.11 No. of meetings	with various stakeholders:	No. Nil Fa	aculty Nil
Non-Teachi	ng Staff Students Nil	Alumni Nil	Others Nil
2.12 Has IQAC recei	ved any funding from UGC d	luring the year? Yes	✓ No
If yes, mer	ntion the amount 3,00,	000/-	
2.13Seminars and Co	onferences (only quality relate	ed)	
(i) No. of Semin	nars/Conferences/ Workshops	s/Symposia organized b	by the IQAC
Total Nos.	00 International	National State	e Institution Level
(ii) Themes		NA	
			·

2.14 Significant Activities and contributions made by IQAC

- Encouraging students to participate in inter-college sports and games competitions.
- Motivating faculty to undertake UGC funded research projects.

#### 2.15 Plan of Action by IQAC/Outcome

The plan of action chalked out by the IQAC in the beginning of the year towards quality enhancement and the outcome achieved by the end of the year \*

Plan of Action	Achievements
<ol> <li>To make the library more user friendly and widen access to e-resources for the students and faculty, emphasis is given for its technical upgradation.</li> </ol>	1. Technical upgradation of library service is achieved.
2. As previous records show that students of this college have a natural inclination to participate in sports and games, they are actively encouraged to participate in larger number in sports and games and in co-curricular activities.	<ol> <li>Larger number of student participants in inter-college sports and games competitions and also in NSS Extension activities.</li> </ol>

\* Attach the Academic Calendar of the year as Annexure.

2.15 Whether the AQAR wa	Yes 🖌 No					
Management	Syndicate	Any other body $\checkmark$				
Provide the details of the action taken						
The recommo	endations of the IQAC are a	pproved by the Governing Body.				



## Criterion – I

# I. Curricular Aspects

Level of the Programme	Number of existing Programmes	Number of programmes added during the year	Number of self-financing programmes	Number of value added / Career Oriented programmes
PhD				
PG	1		1	
UG	6			
PG Diploma				
Advanced Diploma				
Diploma				
Certificate				
Others				
Total	7		1	
Interdisciplinary				
Innovative				

1.2 (i) Flexibility of the Curriculum: CBCS/Core/Elective option / Open options (ii) Pattern of programmes:

Pattern	Number of programmes
Semester	
Trimester	
Annual	07

1.3 Feedback from stakeholders* (On all aspects)	Alumni		Parents		Employers		Students	PG (comr	n)
Mode of feedback :	Online		Manual		Co-operatin	ıg sc	hools (for	PEI)	
*Please provide an analysis of the feedback in the Annexure									

1.4 Whether there is any revision/update of regulation or syllabi, if yes, mention their salient aspects.

NΔ		
INA		

1.5 Any new Department/Centre introduced during the year. If yes, give details.

NA

## **Criterion – II**

## 2. Teaching, Learning and Evaluation

2.1 Total No. of	Total	Asst. Professors	Associate Professors	Professors	Others
permanent faculty	29	12	16	01	

13

2.2 No. of permanent faculty with Ph.D.

2.3 No. of Faculty Positions Recruited (R) and Vacant (V) during the year	Asst. Professors		Associate Professors		Professors		Others		Total	
	R	V	R	V	R	V	R	V	R	V
		11								11
				<b></b>						-

07

2.4 No. of Guest and Visiting faculty and Temporary faculty

28

NIL

2.5 Faculty participation in conferences and symposia:

No. of Faculty	International level	National level	State level
Attended	04	1	2
Presented papers	1		
Resource Persons	1	1	

2.6 Innovative processes adopted by the institution in Teaching and Learning:

- Students pursuing Honours courses are asked to enlist their requirement of books for purchase by the Library.
- Students are motivated to visit the library regularly.
- The Librarian actively supervises the use of the Library as a learning resource by the students.

176

- 2.7 Total No. of actual teaching days during this academic year
- 2.8 Examination/ Evaluation Reforms initiated by the Institution (for example: Open Book Examination, Bar Coding, Double Valuation, Photocopy, Online Multiple Choice Questions)
  - 1 --- ---

Nil

- as member of Board of Study/Faculty/Curriculum Development workshop
- 2.10 Average percentage of attendance of students

2.9 No. of faculty members involved in curriculum

restructuring/revision/syllabus development

67	

AQAR of Netaji Nagar Day College for the year 2013-14

2.11 Course/Programme wise distribution of pass percentage :

Title of the	Total no. of		D	ivision		
Programme	students appeared	Distinction	Ι	II	III	Pass
B.A.(Hons.)	118		Nil	86	8	94
B.SC.(Hons)	60		8	36	8	52
B.Com (Hons.)	73		1	44	4	49
B.A.(Genl.)	200	NA	Nil	4	57	61
B.SC .(Genl.)	75		3	24	9	36
B.Com (Genl)	152		Nil	11	42	53
M.Com.	41		3	37	Nil	40

2.12 How does IQAC Contribute/Monitor/Evaluate the Teaching & Learning processes :

2.13 Initiatives undertaken towards faculty development

Faculty / Staff Development Programmes	Number of faculty benefitted
Refresher courses	
UGC – Faculty Improvement Programme	
HRD programmes	
Orientation programmes	02
Faculty exchange programme	
Staff training conducted by the university	01
Staff training conducted by other institutions	
Summer / Winter schools, Workshops, etc.	01
Others	

2.14 Details of Administrative and Technical staff

Category	Number of Permanent Employees	Number of Vacant Positions	Number of permanent positions filled during the Year	Number of positions filled temporarily
Administrative Staff	05	02		05
Technical Staff	16	02		05

### **Criterion – III**

## 3. Research, Consultancy and Extension

3.1 Initiatives of the IQAC in Sensitizing/Promoting Research Climate in the institution

There is constant encouragement of IQAC to faculty members for completion of ongoing research work. On completion, felicitation through Teachers' Council is arranged to boost their academic spirit.

#### 3.2 Details regarding major projects

	Completed	Ongoing	Sanctioned	Submitted
Number				
Outlay in Rs. Lakhs				

#### 3.3 Details regarding minor projects

	Completed	Ongoing	Sanctioned	Submitted
Number	1(Hist)			1
Outlay in Rs. Lakhs	39000			

#### 3.4 Details on research publications

	International	National	Others
Peer Review Journals	01		01
Non-Peer Review Journals			
e-Journals			
Conference proceedings			

#### 3.5 Details on Impact factor of publications:

Range

Average \_\_\_\_

h-index \_

----

Nos. in SCOPUS

3.6 Research funds sanctioned and received from various funding agencies, industry and other organisations

						•		
Nature of the Project	Duration Year	Name of th funding Age		tal grant	Received			
Major projects								
Minor Projects								
Interdisciplinary Projects								
Industry sponsored								
Projects sponsored by the University/ College								
Students research projects (other than compulsory by the University)								
Any other(Specify)								
Total								
3.7 No. of books published i) With ISBN No.     1     Chapters in Edited Books     1								
ii) Without ISBN No.	[	1						
3.8 No. of University Departments re	eceiving fund	ls from						
UGC-SA DPE	P	CAS		ST-FIST 3T Schem				
3.9 For colleges Autonom INSPIRE		CPE CE		3T Star So				
3.10 Revenue generated through con	sultancy	Nil						
3.11 No. of conferences	Level	International	National	State	University	College		
	umber				5	02		
	ponsoring					College		
ag	gencies					& NSS		
						fund		
				1				
3.12 No. of faculty served as experts, chairpersons or resource persons 02								
3.13 No. of collaborations	Internation	nal Nat	ional		Any other	1		
						-		
3.14 No. of linkages created during t	his year	1						

3.15 Total budget for research for current year in lakhs :Nil

From Funding agency	 From Management of University/College	
Total		

3.16 No. of patents received this year

Type of Patent		Number
National	Applied	Nil
	Granted	
International	Applied	Nil
	Granted	
Commercialised	Applied	Nil
	Granted	

3.17 No. of research awards/ recognitions received by faculty and research fellows Of the institute in the year

Total	International	National	State	University	Dist	College
			1			

3.18No. of faculty from the Institution who are Ph. D. Guides and students registered under them


1	
1	

3.19 No. of Ph.D. awarded by faculty from the Institution

3.20 No. of Research scholars receiving the Fellowships (Newly enrolled + existing ones)

JRF	 SRF	 Project Fellows	 Any other	
			1	

3.21 No. of students Participated in NSS events:

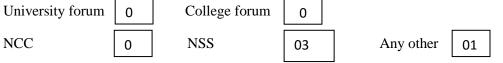


3.22 No. of students participated in NCC events:

University level	0	State level	0
National level	0	International level	0

3.23 No. of Awards won in NSS:

	University level	0	State level	0
	National level	0	International level	0
3.24 No. of Awards won in NCC:	_			
	University level	0	State level	0
	National level	0	International level	0
3.25 No. of Extension activities organized				



3.26 Major Activities during the year in the sphere of extension activities and Institutional Social Responsibility

- Blood donation camp held on 6<sup>th</sup> December, 2013
- Special camp held for underprivileged children of neighbourhood slum by NSS Unit between 25<sup>th</sup> to 31<sup>st</sup>March, 2014.

## Criterion – IV (2013-14) 4. Infrastructure and Learning Resources

4.1 Details of increase in infrastructure facilities:

Facilities	Existing	Newly created	Source of Fund	Total
Campus area	4411.90	NIL	-	4411.90
Class rooms	24	0	-	24
Laboratories	10	0	-	10
Seminar Halls	2	0	-	2
No. of important equipments purchased $(\geq 1-0 \text{ lakh})$ during the current year.	NA	NIL	-	-
Value of the equipment purchased during the year (Rs. in Lakhs)	952555	160274	College+UGC	1112829
Others	803523	92468	College+UGC	895991

- 4.2 Computerization of administration and library
  - There were 5 computers for the users to search the ebooks and journals from internet in UGC Network Resource Centre inside the library premises.
  - There were 5 computers for library automation through KOHA library Management Software

#### 4.3 Library services:

	Existing		Newly	added	To	otal
	No.	Value	No.	Value	No.	Value
Text Books	14860	110914	605	131296	15465	242210
Reference Books	263	Including	0	0	263	Including
		text book				text book
e-Books	77000	0	14000	5000	91000	5000
Journals/Periodicals			08	8135	08	8135
Magazines			05		05	
Career			05		05	
e-Journals	3700	0	1300	Including	5000	Including
				e-book		e-book
Digital Database	2	0	0	0	2	0
CD & Video	114	Not	3	Not	117	Not
		purchase		purchase		purchase
Others (specify)	313	0	39	0	352	0

Note: Journals are subscribed in every academic year

#### 4.4 Technology up gradation (overall)

	Total Computers	Computer Labs	Internet	Browsing Centres	Computer Centres	Office	Departments	Others
Existing	100	09	12	04	20	08	53	04
Added	0	0	0	0	0	0	0	0
Total	100	09	12	04	20	08	53	04

4.5 Computer, Internet access, training to teachers and students and any other programme for technology upgradation (Networking, e-Governance etc.)

Every year at the time of Library Orientation Programme all new comers of this college are oriented about the internet and e-library access in addition to Library usage in general. 4.6 Amount spent on maintenance in lakhs :

i) ICT

- ii) Campus Infrastructure and facilities
- iii) Equipments

iv) Others

35410/-
394108/-
79375/-
154632/-

Total :

-
663525/-

## Criterion – V 5. Student Support and Progression

5.1 Contribution of IQAC in enhancing awareness about Student Support Services

•	Efforts made with the help of students 'union to keep the
	students aware about the support system extended by the
	college and government agencies.

• Encouraging the students to participate in Career Counselling workshop.

5.2 Efforts made by the institution for tracking the progression

- College provides tuition fee and lab charge concessions to students facing financial crisis.
- College administration helps in every way to organize workshop on career counselling of students.

5.3 (a) Total Number of students	UG	PG	Ph. D.	Others
	2170	77		
(b) No. of students outside the stat	e	Nil		
		<b></b>	_	
(c) No. of international students		Nil		
$\begin{array}{c ccc} No & \% \\ Men & 1372 & 63 \end{array} Women$	1	No 798		

Last Year(2012-13)						This Year (2013-14)					
General	SC	ST	OBC	Physically Challenged	Total	General	SC	ST	OBC	Physically Challenged	Total
2171	463	17	125	0	2776	1716	446	8	0		2170

Demand ratio 1:4.29 Dropout % ?

5.4 Details of student support mechanism for coaching for competitive examinations (If any)

Such coaching could not be organized during 2013-14

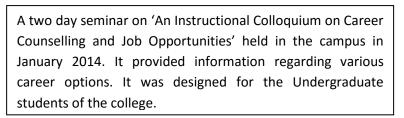
No. of students beneficiaries

A	
A	

5.5 No. of students qualified in these examinations: Data not available

NET	 SET/SLET	 GATE	 CAT	
IAS/IPS etc	 State PSC	 UPSC	 Others	

5.6 Details of student counselling and career guidance



No. of students benefitted

150

#### 5.7 Details of campus placement

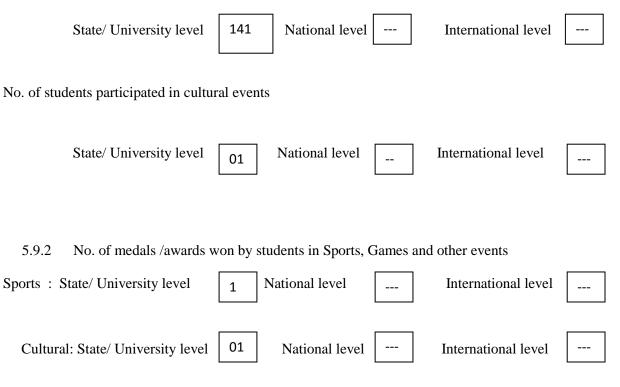
	Off Campus		
Number of Organizations Visited	Number of Students Participated	Number of Students Placed	Number of Students Placed

5.8 Details of gender sensitization programmes

By regular contact and interactions lady teachers resolve the day to day problem of the girls 'students within campus .Girl Representatives of the students' union also help them to resolve their problems.

#### 5.9 Students Activities

5.9.1 No. of students participated in Sports, Games and other events



#### 5.10 Scholarships and Financial Support

	Number of students	Amount
Financial support from institution	201	1,72,195/-
Financial support from government	42	91,000/-(WBMDFC)
Financial support from other sources	Nil	
Number of students who received International/ National recognitions	Nil	

3.11	Student organised / Initiative	8				
Fairs	: State/ University level		National level		International level	
Exhil	bition: State/ University level		National level		International level	 ]
5.12	No. of social initiatives unde	rtaken by	the students	1		

5.13 Major grievances of students (if any) redressed: Nil

Student enconiged / initiatives

## Criterion – VI

5 1 1

## 6. Governance, Leadership and Management

6.1 State the Vision and Mission of the institution

The vision of the college is to be a leading college in Kolkata, providing a wellresourced strongly academic, holistic education to boys and girls in such a way that it will create an environment, "Where the mind is without fear, the head is held high and knowledge is free.

The mission is: - to offer equal opportunity of access to all.

A differentiated approach to teaching encourages all students to participate fully in the process of learning.

To encourage and motivate students to achieve their full potential whilst recognizing and commenting their efforts, achievements and success.

A safe and caring environment is to be provided that will promote interaction between the three sections of the academic community such as students, teachers and non-teaching employees.

A value based system of education is provided so that students will participate in all such co-curricular activities which will improve their health and mind and also encourage them to participate in welfare activities having 'community orientation'.

#### 6.2 Does the Institution has a management Information System

All information relating to the functioning of the college is systematically maintained and made available to the management as and when asked for.

6.3 Quality improvement strategies adopted by the institution for each of the following:

6.3.1 Curriculum Development

Sincere efforts are made for effective delivery of the curriculum framed by the affiliating University.

#### 6.3.2 Teaching and Learning

The faculty participate in Refresher Course for constant upgradation of knowledge in respective disciplines. Newly appointed teachers participate in Orientation Programme. Efforts are made for teaching according to the learning abilities of students. Remedial classes are held for improving the performance of students.

6.3.3 Examination and Evaluation

Examination Sub-Committee undertakes entire internal examination process from  $1^{st}$  year to  $3^{rd}$  year. Results are published in consultation with HODs. Students are allowed to see their evaluated answer scripts.

#### 6.3.4 Research and Development

Teachers submit proposal for Minor Research Project for funding from UGC and other organizations. Teachers also undertake doctoral research.

6.3.5 Library, ICT and physical infrastructure / instrumentation

CCTV installed in Library to monitor the entire daily operation, and to enhance security.

Renewal of subscription to N-List to ensure continuity of access to e-resources for users.

6.3.6 Human Resource Management

The potential skills available in students and staff are utilized effectively for academic co-curricular and extra-curricular activities. 6.3.7 Faculty and Staff recruitment

Requisition for filling up any vacancy created in permanent post is promptly submitted to West Bengal College Service Commission . Temporary faculty is recruited on college pay for avoiding deficiency in teaching staff.

6.3.8 Industry Interaction / Collaboration

No such collaboration could be established.

#### 6.3.9 Admission of Students

Publication of merit list for admission and all admission related notices on college website is introduced. Admission sub-committee formed with teachers, staff and students' representatives.

T 1 '

#### 6.4 Welfare schemes for

Teaching	Group Insurance
	Employees'
	Co-operative.
Non teaching	Group Insurance
	Employees'
	Co-operative.
Students	Tuition fee
	concession

6.5 Total corpus fund generated

6.6 Whether annual financial audit has been done Yes

 $\checkmark$ 

#### 6.7 Whether Academic and Administrative Audit (AAA) has been done?

Nil

Audit Type	Ex	ternal	Inter	rnal
	Yes/No Agency		Yes/No	Authority
Academic	No		No	
Administrative	No		No	

6.8 Does the University/ Autonomous College declares results within 30 days?

	For UG Programmes	Yes		No	<ul> <li>✓</li> </ul>		
	For PG Programmes	Yes	<ul> <li>✓</li> </ul>	No			
6.9 W	hat efforts are made by the University/ Auto	nomous	Colleg	e for	Examin	ation R	eforms?
	No such reforms in 2013-2	14					

6.10 What efforts are made by the University to promote autonomy in the affiliated/constituent colleges?

NA

6.11 Activities and support from the Alumni Association

No significant activity.

6.12 Activities and support from the Parent – Teacher Association

There is no such association, but parents meet the faculty members whenever necessary and during scheduled parent-teachers meetings.

6.13 Development programmes for support staff

No such programme could be organised during 2013-14.

6.14 Initiatives taken by the institution to make the campus eco-friendly

- Proper disposal of wastes.
- Minimum use of air-conditioner in campus.
- Plastic and tobacco prohibited in the campus.

## Criterion – VII

## 7. Innovations and Best Practices

- 7.1 Innovations introduced during this academic year which have created a positive impact on the functioning of the institution. Give details.
  - Access to e-resources for faculty and students
  - Active counselling for job opportunities.
- 7.2 Provide the Action Taken Report (ATR) based on the plan of action decided upon at the beginning of the year
  - Technical upgradation of entire library is done.
  - Larger number of students are motivated to participate in sports and games.

7.3 Give two Best Practices of the institution (please see the format in the NAAC Self-study Manuals)

- Enhanced access to online books and journals for faculty.
- 2. Larger growth of sports and NSS activities of students.

\*Provide the details in annexure (annexure need to be numbered as i, ii,iii)

7.4 Contribution to environmental awareness / protection

- 1. Plantation in earthen pots and making of flower bed.
- 2. Tobacco and plastic free campus.

7.5 Whether environmental audit was conducted?

Yes No 🗸

7.6 Any other relevant information the institution wishes to add. (for example SWOT Analysis)

- Research oriented faculty members.
- Thrust on technological upgradation in library.
- Students' motivation for extracurricular activities.
- Shortage of space.
- Gradual synchronization of job market for General Course students.

#### 8. Plans of institution for next year

- Extending research activities of faculty members.
- To establish more regular content with individual student and parent / guardian.

Name Dr. Suhas Basu

Name Dr. Sonali Banerjee (Jash)

Suhas Basu

SBanerjeeJash

\*\*\*

Signature of the Coordinator, IQAC

Signature of the Chairperson, IQAC

AQAR of Netaji Nagar Day College for the year 2013-14

## AQAR-2013-14

### Annexure - I

#### **Best Practices (A)**

#### > Title of the Practice:

Enhanced access to e-recourses for faculty

#### ➤ Goal:

To enrich and update knowledge base of faculty members.

#### > The Context:

The institution has the vision and mission to be one of the best colleges in the city. Wider access to knowledge regarding latest developments in each discipline thus becomes a primary condition for the faculty.

#### > The Practice:

Online access to books and journals available through subscription to N-List programme of INFLIBNET. More than 1300 journals and 14000 e- books are available therein. Personal password given to individual teachers under N List programme.

#### Evidence of Success:

The faculty can access the e-resources under N-List both in-campus and off-campus through individual password. This facility is used extensively by the faculty for teaching as well research.

#### > Problems encountered and Resource Required:

Space constraint limits the number of computers available in the library for access to e-resources. Financial assistance if made available by the UGC and / or state govt. can be utilised for new space saving furniture in the UGC Resource Network Centre in the Library to accommodate more uses at a time. Inter-library networking can also be established.

### **Best Practices (B)**

### > Title of the Practice:

Further growth of sports and NSS activities of students.

### ➤ Goal:

To groom students' potentiality for extra-curricular activities and also to nurture the sense of social responsibility.

### > The Context:

The founder members of the institution had the vision and mission to involve the students in all co-curricular and extra-curricular activities which will improve their health and mind and also in welfare activities having 'community orientation'.

### > The Practice:

With their natural inclination a large number of students including girl students participate in different sports and games as well as in extension activities through NSS.

### Evidence of Success:

141 students participated in sports and games. Several prizes are won in inter-college sporting events. A wide range of extension activities are undertaken by NSS units of the College.

### > Problems encountered & Resource Required:

Long schedule of University examination hinders the development of student's potential in this sphere. The playground for sports and games is shared by two other Colleges. To maintain livelihood is another major problem for many sports activists which compels them to leave their sports career midway for taking up jobs.

More funds are required to provide necessary equipments and other facilities for sports and games and for extension activity.